

# **Student and Exchange Visitor Information System**

General Summary Quarterly Review

For the quarter ending March 31st, 2012



Table	Table of Contents	
i.	Introduction	2
II.	Management Summary	3
III.	School Data	4
IV.	F-1 and M-1 Nonimmigrant Student Data	6



#### SEVP and SEVIS

The Student and Exchange Visitor Program (SEVP) manages the Student and Exchange Visitor Information System (SEVIS). SEVP is a program under the Immigration and Customs Enforcement (ICE) agency within Department of Homeland Security (DHS).

SEVIS came online in 2003 to track and monitor the status and activities of nonimmigrant students and exchange visitors (EVs) who enter the United States. This web-based system collects real-time information on nonimmigrant students, EVs, approved schools, and program sponsors. This information is available to a variety of stakeholders. SEVIS also retains information on Exchange Visitor Program sponsors and visitors that are approved by the Department of State (DoS). The DoS web site is

http://eca.state.gov/jexchanges/index.cfm

This quarterly review is based on information retrieved on April, 2nd 2012. As SEVIS is a real-time data base, exact numbers within this review were accurate as of the date retrieved. The below list contains the various organizations, including DHS – ICE Counterterrorism and Criminal Exploitation Unit (CTCEU), that request data and information stored in SEVIS. SEVP continues to see the number of requests increase as SEVP's abilities and SEVIS' capabilities expand.

DHS - ICE (SEVP)

Department of State (DoS)

**Exchange Visitor Programs** 

Congress

**Private Organizations** 

DHS - ICE (CTCEU)

Schools

**Embassies and Consulates** 

Law Enforcement and Intelligence Agencies

Other Governmental Agencies and Entities



## **Management Review Summary**

The SEVIS "General Summary Quarterly Review" is produced to provide a snap-shot of useful information to SEVP management and a variety of SEVIS stakeholders.

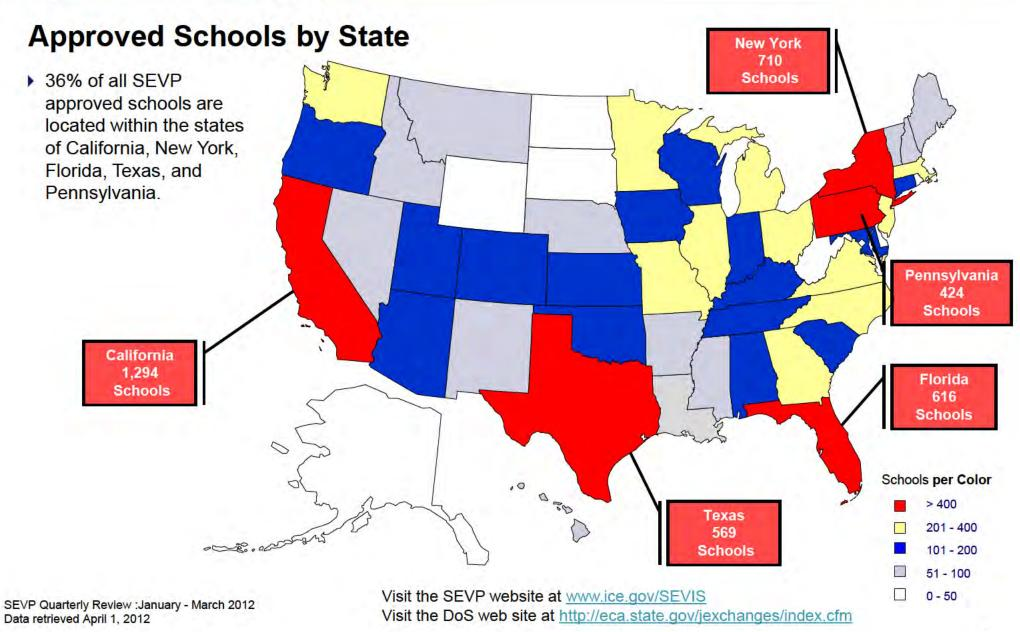
This edition of the review represents a sample of information collected from SEVIS data on January 3, 2012.

Since the program's inception, the total volume of data in SEVIS continues to grow. On December 31, 2011, SEVIS contained records for **1,158,059** active nonimmigrant students, exchange visitors, and their dependents. The total number of records for all F-1, M-1, and J-1 visa holders has increased to approximately 9.2 **million**.

#### SEVIS Program Totals as of April 1st, 2012

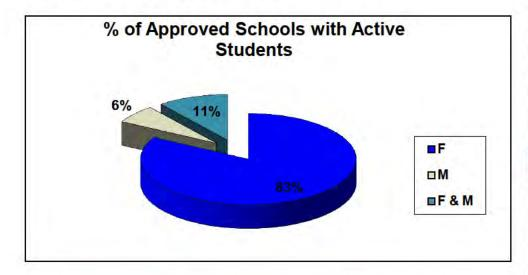
Metric	Total			
Schools				
Approved	10,047			
Students (F-1 & M-1)				
Active	858,180			
Dependents	84,108			
Completed	1,565,207			
Metric	Total			
Metric  Exchange Visit				
Exchange Visit	ors Programs 1,432			
Exchange Visite	ors Programs 1,432			
Exchange Visite Active Exchange Vi	ors Programs 1,432 isitors (J-1)			







## **Approved Schools**



# of Active Students	# of Schools
>5,000	14
1,001 - 5,000	180
501 - 1,000	158
101 - 500	883
51 - 100	707
11 - 50	1,837
1 -10	2,893
0	3,375

Top Five F-1 and M-1 Approved Schools		
School Name	# of Active Students	
Cornell University	4,238	
Santa Monica College	3,243	
Houston Community College System	3,214	
The University of Iowa	2,681	
Northern Virginia Community College	1,946	

Top Five F-1 Approved Schools			
School Name	# of Active Students		
The City University of New York	9,826		
Purdue University	8,534		
University of Southern California	8,458		
University of Illinois	7,822		
Columbia University in the City of New York	7,214		

Top Five M-1 Approved Schools			
School Name	# of Active Students		
Bethel School of Supernatural Ministry	539		
TransPac Aviation Academy	368		
Florida Institute of Technology	284		
U.S. Flight Academy	239		
Dean International, Inc.	222		



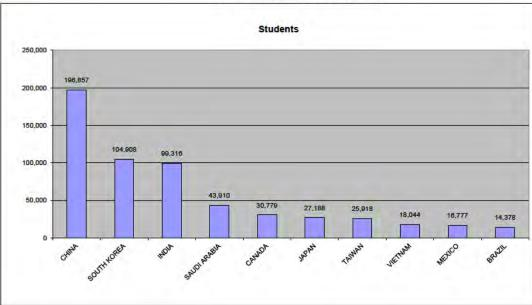
### IV. F-1 & M-1 Nonimmigrant Student Data

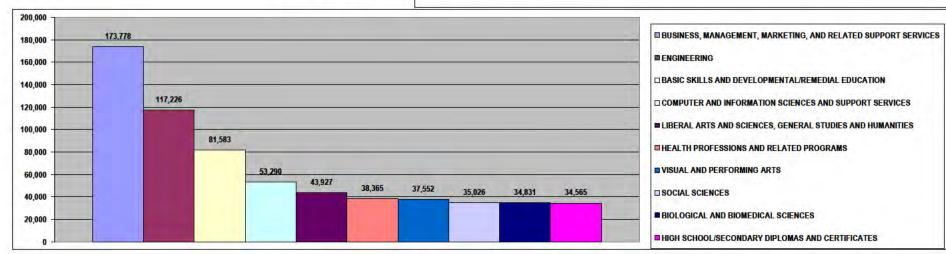
Top Ten Country of Citizenship

## **Geographic Region and Major**

- China is the country with the highest number of Active students (196,857).
- ► The leading Major continues to be Business for 173,778 international students.
- DHS certified schools may offer multiple curricula but must be approved for each specific curriculum in which they enroll F/ M students

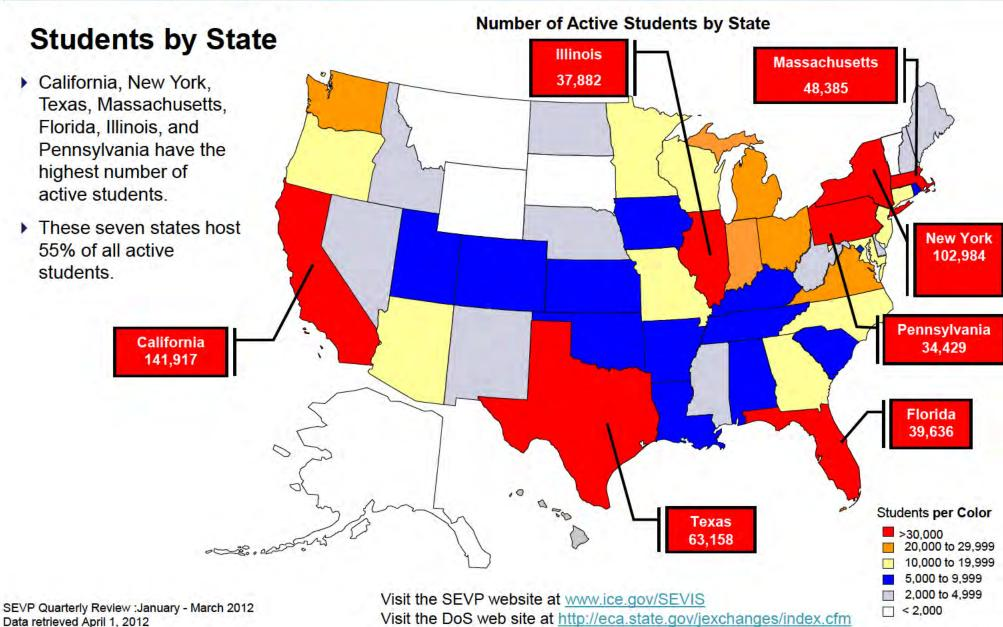
Top Ten Majors







### IV. F-1 & M-1 Nonimmigrant Student Data





## Level of Education and Course of Study

- 70% of active students are enrolled in Bachelor's, Master's or Doctoral programs.
- An approved school may offer several levels of education from pre-school, elementary, high school, to post secondary education level.

#### **Education Level by Active Students**

