

Student and Exchange Visitor Information System

General Summary Quarterly Review

For the quarter ending December 31, 2008



Table of Contents	<u>Page</u>
I. Introduction	2
II. Management Summary	3
III. School Data	4
IV. F-1 and M-1 Nonimmigrant Student Data	6



SEVP and SEVIS

The Student and Exchange Visitor Program (SEVP) manages the Student and Exchange Visitor Information System (SEVIS). SEVP is a program under the Immigration and Customs Enforcement (ICE) agency within Department of Homeland Security (DHS).

SEVIS came online in 2003 to track and monitor the status and activities of nonimmigrant students and exchange visitors (EVs) who enter the United States. This web-based system collects real-time information on nonimmigrant students, EVs, approved schools, and program sponsors. This information is available to a variety of stakeholders. SEVIS also retains information on Exchange Visitor Program sponsors and visitors that are approved by the Department of State (DoS). The DoS web site is http://exchanges.state.gov/education/jexchanges/about.htm

This quarterly review is based on information retrieved on January 5, 2009. As SEVIS is a real-time data base, exact numbers within this review were accurate as of the date retrieved. The below list contains the various organizations that request data and information stored in SEVIS. SEVP continues to see the number of requests increase as SEVP's abilities and SEVIS' capabilities expand.

DHS - ICE (SEVP)
Department of State (DoS)
Exchange Visitor Programs
Congress
Private Organizations

DHS - ICE (Compliance Enforcement Unit)
Schools
Embassies and Consulates
Law Enforcement and Intelligence Agencies
Other Governmental Agencies and Entities



Management Review Summary

The SEVIS "General Data Quarterly Review" is produced to provide a snap-shot of useful information to SEVP management and a variety of SEVIS stakeholders.

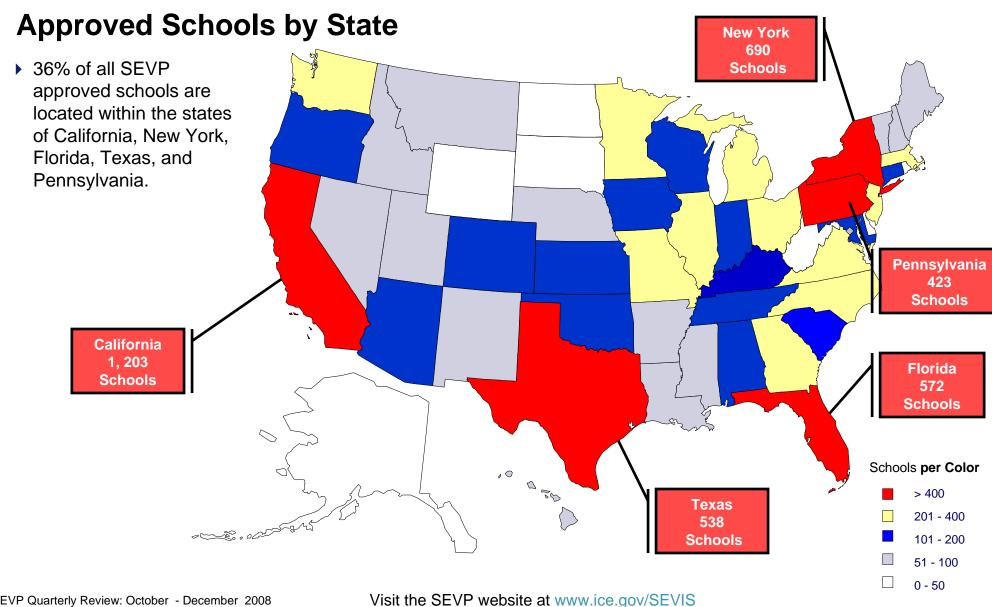
This edition of the review represents a sample of information collected from SEVIS data on January 5, 2009.

Since the program's inception, the total volume of data in SEVIS continues to grow. As of December 31, 2008 there were **1,046,468** Active nonimmigrant students, exchange visitors, and their dependents in SEVIS. Data on greater than **5.6 million** nonimmigrant visa-type F, M, J visa holders and their dependents, schools and EV programs can be found in SEVIS.

SEVIS Program Totals as of December 31, 2008

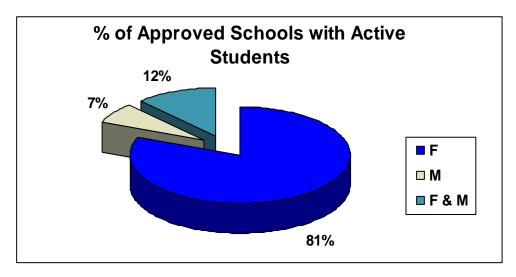
Metric	Total	
Schools		
Approved	9,609	
Students (F-1 & M-1)		
Active	722,272	
Dependents	94,027	
Completed	939,411	
Metric	Total	
	Total tors Programs	
Exchange Visi Active	tors Programs	
Exchange Visi Active	tors Programs 1,434	
Exchange Visi Active Exchange \	tors Programs 1,434 /isitors (J-1)	







Approved Schools



# of Active Students	# of Schools
>5,000	7
1,001 - 5,000	152
501 - 1,000	178
101 - 500	748
51 - 100	643
11 - 50	1,699
1 -10	2,469
0	3,713

Top Five F-1 and M-1 Approved Schools		
School Name	# of Active Students	
Cornell University	3,627	
Houston Community College System	2,976	
Santa Monica College	2,924	
San Francisco State University (SFSU)	1,970	
Northern Virgina Community College	1,962	

Top Five F-1 Approved Schools		
School Name	# of Active Students	
The City University Of New York	11,621	
University Of Southern California	6,549	
Purdue University	5,770	
Columbia University in the City of New York	5,605	
University of Illinois	5,475	

Top Five M-1 Approved Schools		
School Name	# of Active Students	
Pan Am International Flight Academy	490	
Bethel School Of Supernatural Ministry	219	
Stmc Training Institute	210	
Sabena Airline Training Center, Inc	199	
Air Safety Flight Academy	194	

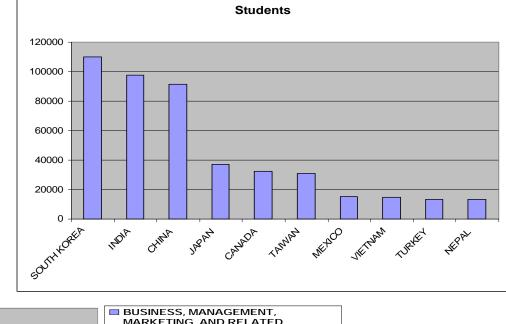


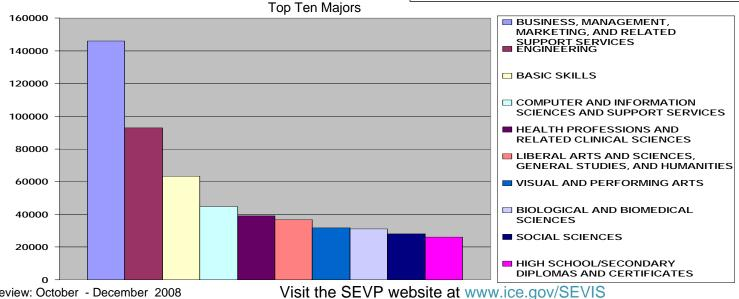
IV. F & M Nonimmigrant Student Data

Top Ten Country of Citizenship

Geographic Region and Major

- ▶ South Korea remains the country with the highest number of Active students (110,083).
- ► The leading Major continues to be Business for 145,873 international students.
- ▶ DHS certified schools may offer multiple curricula but must be approved for each specific curriculum in which they enroll F/ M students.



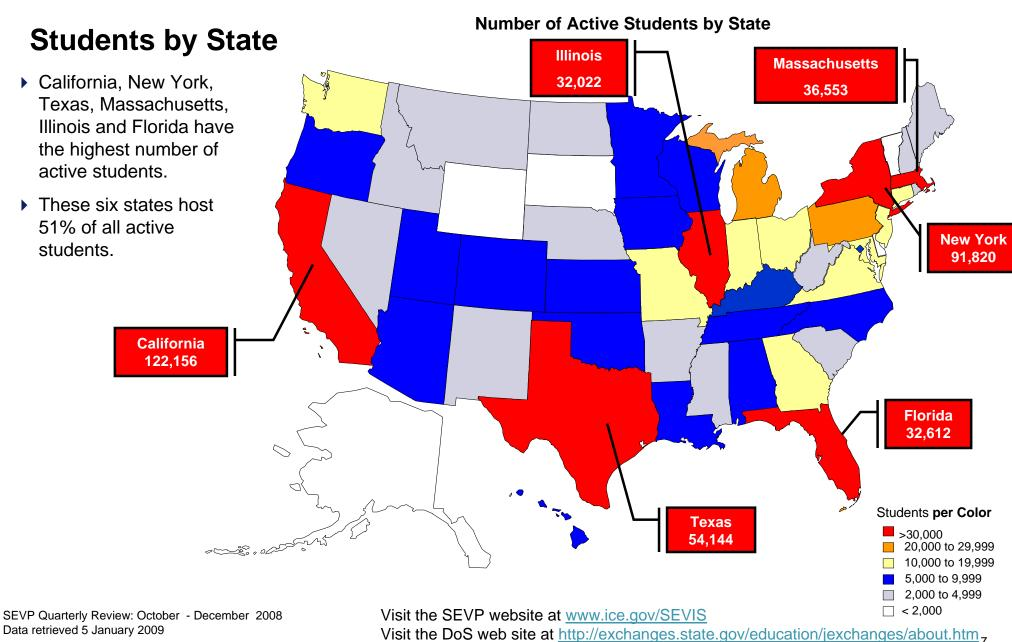


SEVP Quarterly Review: October - December 2008 Data retrieved 5 January 2009

Visit the DoS web site at http://exchanges.state.gov/education/jexchanges/about.htm



IV. F & M Nonimmigrant Student Data





Level of Education and Course of Study

- 69% of active students are enrolled in Bachelor's, Master's or Doctoral programs.
- An approved school may offer several levels of education from pre-school, elementary, high school, to post secondary education level.

Education Level by Active Students

